





### Introducing the

# TV JET THRUST RANGE

Taking the technology developed for our high-performance, high efficiency JMv Axial Range of fans, Fläkt Woods have enhanced our family of car park ventilation axial Jet Thrust™ Fans. These enhancements provide improved aerodynamic efficiency, improved thrust per fan size and a simple installation system common between the two silencer variants; the high-thrust Slim Line and the more discrete, low noise Low Profile unit. These fans are available in 315, 355 and 400mm diameter at F200, F300 & F400 high temperature specification for 50Hz and 60Hz 3-phase supply.

#### **Increased Thrust:**

- Fewer fans required can save on fan costs and installation costs
- Smaller diameters can be used to save on cost and space as well as being easier to install
- Enhanced safety: Capable of handling larger design fires, where lower thrust fans can't cope
- · Enhanced smoke control in difficult to ventilate areas
- · Potential to reduce insurance premiums due to increase in fire safety

### **Increased Efficiency:**

- · Lower running costs. Up to 42% less energy used per year
- Smaller backup power supply requirement, reducing project cost and freeing up space
- Buildings with lower carbon footprints and reduced energy usage can generate higher rental income as ownership costs are lower

### Aerodynamic Hub Design:

- The JTv uses the radically improved JMv hub design
- · Curved profile enables closer fitting components which reduces losses

JTv LOW PROFILE

**ITV SLIM LINE** 

# VORTEX CREATION CONTROL by FLÄKT WOODS

Innovation and VCC Technology gives you the aerodynamic advantage.

0

Thanks to the innovative **VCC** technology, **JTv** is an extremely efficient fan, without the need for an expensive high efficiency motor. Of course, if customers need to enhance energy savings further, then we can offer fans fitted with increased efficiency motors or matched inverters which can be used to optimise both the running efficiency and power usage.

- CFD optimised blade design for increased performance
- Vortex generators on the trailing edge of impeller blades manage airflow and turbulence for optimum aerodynamic performance
- Total fan design optimised for increased efficiency
- · Advanced technical components incorporating registered design features
- Single stage guide vanes boost efficiency further and also provide support for the motor which means less weight and complexity
- Average running cost savings are 17% (42% max)
- Look for the VCC logo on the blade to make sure that your new fan delivers optimum efficiency.

REDUCED TIP GAP CLEARANCE TO REDUCE LOSSES

**CLOSER FIT TO HUB** 

**AERODYNAMIC CURVED HUB PROFILE** 

HIGH TWIST DESIGN WITH UNIQUE AERODYNAMIC FEATURES DESIGNED TO WORK WITH A GUIDE VANE TO INCREASE THRUST

SINGLE-STAGE GUIDE VANES TO AID EFFICIENCY

VORTEX CREATION CONTROL

0







FOR CONSULTANTS/SPECIFIERS

### FOR CONSULTANTS/ SPECIFIERS

The increased thrust and efficiency of the **JTv range** gives greater flexibility to consultants and designers. The solution is simplified by reducing the number of jet fans required and also providing a higher performance system.

### **GREATER DESIGN FLEXIBILITY**

A Fläkt Woods solution means that you and your client do not need to compromise on performance to save on costs.

**Fläkt Woods** supports consultants and designers with a full design and CFD service.

- LOWER PROJECT COST
- UP TO 37.5% MORE EFFICIENT
- UP TO 39.5% MORE THRUST
- REDUCED LIFE-CYCLE COSTS

# FOR CONTRACTORS

A system with fewer fans means the total fan cost is less and so are all of the associated installation costs. The quantity of fans required can be reduced by up to 37% which translates to significant project cost savings in terms of time and equipment costs.

The JTv Low Profile can give further savings by reducing the required depth of excavation. The JTv Low Profile is between 90 & 110mm shallower (depending on diameter) than the Slim Line and is ideal for use on sites with restricted ceiling heights.

### SIGNIFICANT PROJECT COST SAVINGS IN EQUIPMENT AND LABOUR

We have also made design improvements to the silencer construction of the **JTv Low Profile**, giving it the same easy install, two piece construction as the **JTv Slim Line**. This means faster and easier installation on site.

- UP TO 37% LOWER INSTALLATION COST
- FASTER INSTALLATION
- LOWER RELATED PROJECT COSTS
- EASY MAINTENANCE

SOUT A GTMON GOT

JTV

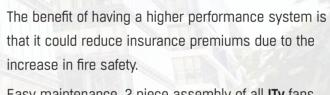


FOR BUILDING OPERATORS

### FOR BUILDING OPERATORS

For building operators the benefits of an energy efficient system are self-evident. We have seen a reduction in energy costs of up to 42%; saving 11MWh of energy every year on one project.





Easy maintenance, 2 piece assembly of all JTv fans also means maintenance time is reduced leading to a further cost saving and reduced disruption for occupants and tenants.

- UP TO 42% LOWER RUNNING COSTS
- SAFER ENVIRONMENT
- EASY MAINTENANCE
- LOWER NOISE LEVELS



# FOR OCCUPANTS

The more efficient and powerful **JTv** range of Jet Thrust Fans offers increased levels of safety for occupants in fire mode and enhanced comfort in pollution mode. With fewer fans in use, sound levels are also reduced. This is a major benefit in residential or office buildings where occupants can be located in close proximity to the car park.

For developments with tight noise constraints our JTv Low Profile offers up to a 6dB noise reduction, this combined with our intelligent system design ensures that operational noise is kept to a minimum.

### **INCREASED SAFETY & COMFORT**

- INCREASED FIRE SAFETY
- MODERN AESTHETIC DESIGN
- LOWER NOISE LEVELS

FOR OCCUPANTS



## JTV

### **CASE STUDY:**

### Single Floor Basement Level Shopping Centre Car Park

The following CFD results compare fan designs within a large, basement car park designed to achieve 10 air changes/h and Smoke Clearance.

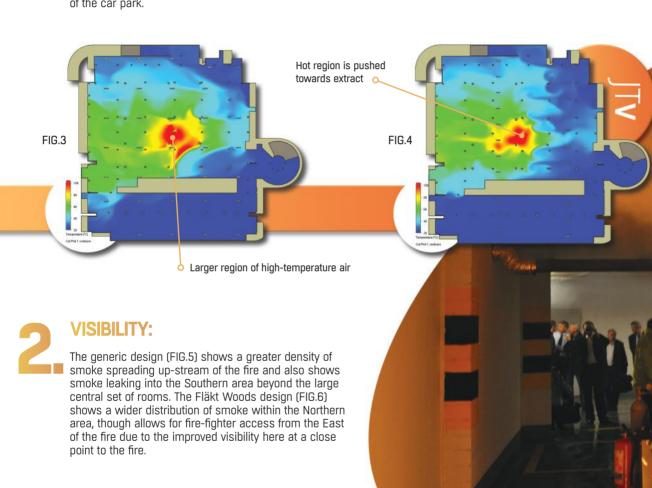
The first set of results are a "generic" selection made by placing jet fans on a square grid at an assumed area coverage; this is not Fläkt Woods recommended method, but is seen in the marketplace as a common strategy for early-stage design. The second uses Fläkt Woods' design expertise to select and position Jet Thrust Fans to provide an even distribution of airflow across the car park and minimise recirculation and the spread of smoke.

The generic design uses 35 40JT/3SL/UBD/TB 400mm Jet Thrust Fan units, where-as the Fläkt Woods Design uses only 22 35JTv/3SL/UBD/TB 355mm Jet Thrust Fan units. This provides a purchase cost saving to the customer compared to the generic design, but also a running-cost saving as the total energy load of the Jet Thrust Fans has reduced from 47kW to 28kW. Over the life of the project this can provide a significant whole-life saving as well as reducing the cost of other associated services such as High Temperature cabling, back-up power supplies, installation time and cost.

1.

### **TEMPERATURE:**

The Fläkt Woods design [FIG.4] shows a smaller spread of high temperature [60°C and above] than the generic design [FIG.3], the extent of heat spread towards the supply point is also much reduced which aids fire-fighter access from the Eastern-end of the car park.



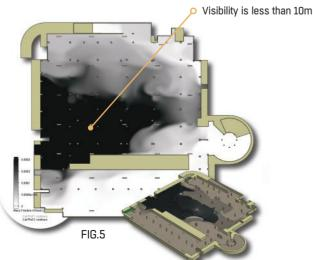
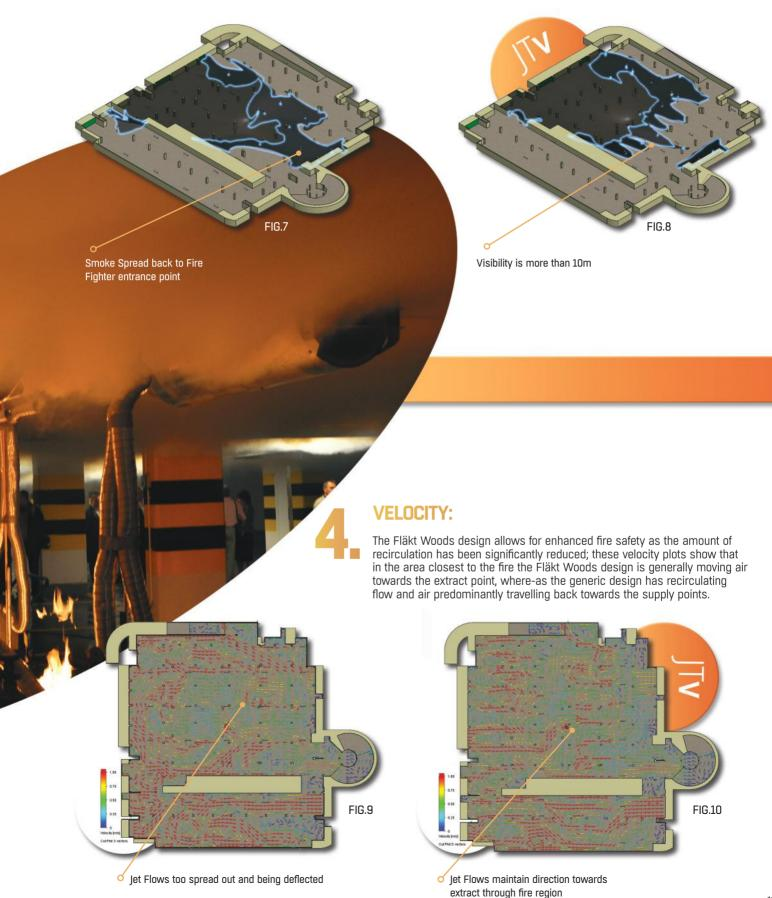


FIG.6

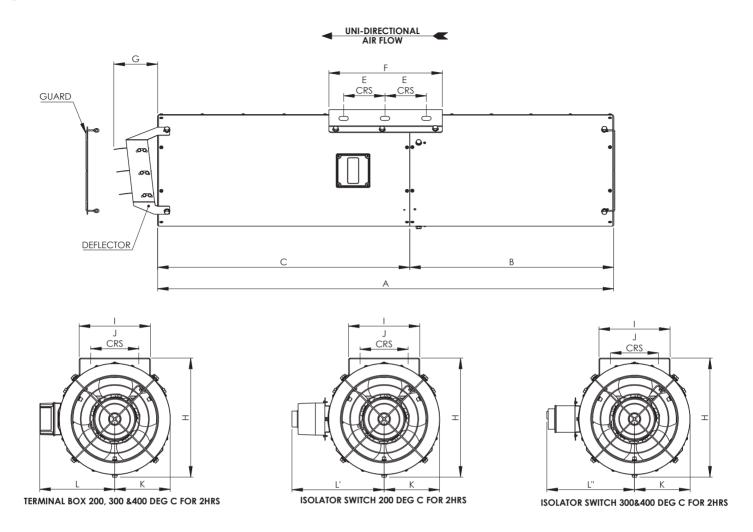
3.

### **SMOKE SPREAD:**

Highlighted in blue is the extents of the 10m visibility mark, a common design criteria for smoke systems. This shows a deeper spread of smoke around the fire in the generic system (FIG.7) This smoke plume edge is greater than 10m from the source of the fire in the generic system, but has a shorter travel distance to the edge in the Fläkt Woods design (FIG.8)



# TV SLIM LINE



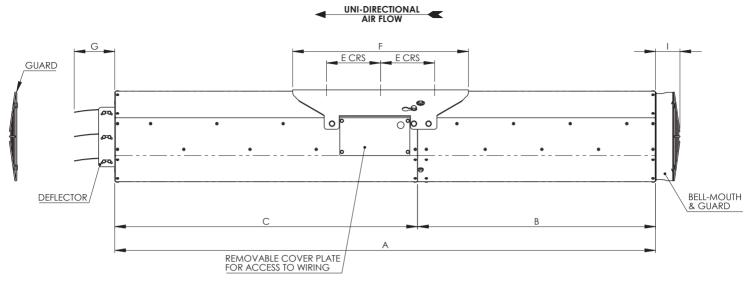
FAN SIZE	CONFIGURATION	INLET	OUTLET	Α	В	С	E	F	G	Н	-	J	К	L	Ľ	נ"	APPROX MASS (Kg)
315	UNI-DIRECTIONAL	G	G/D	1708	764	944	155	425	164	446	266	180	208	281	345	328	55
355	UNI-DIRECTIONAL	G	G/D	1712	766	946	158	425	160	486	286	200	228	302	367	350	63
400	UNI-DIRECTIONAL	G	G/D	1814	827	987	185	450	161	531	306	220	250	324	388	371	70
400 Max Thrust	UNI-DIRECTIONAL	G	G/D	1814	827	987	185	450	161	531	306	220	250	324	388	371	72

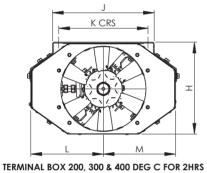
### **Key for Inlet/Outlet**

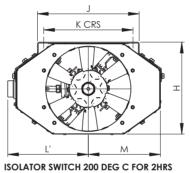
G = Guard

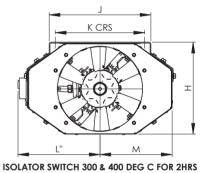
D = Deflector

# **V** LOW PROFILE









FAN SIZE	CONFIGURATION	INLET	OUTLET	А	В	С	E	F	G	н	-	J	К	L	Ľ	Ľ"	М	APPROX MASS (Kg)
315	UNI-DIRECTIONAL	BM&G	D/G	2000	880	1119	200	650	150	340	90	376	330	268	298	304	268	90
355	UNI-DIRECTIONAL	BM&G	D/G	2000	880	1119	200	650	150	380	105	411	360	288	316	324	288	95
400	UNI-DIRECTIONAL	BM&G	D/G	2000	880	1119	200	650	150	440	113	440	360	313	339	349	313	106
400 Max Thrust	UNI-DIRECTIONAL	BM&G	D/G	2000	880	1119	200	650	150	440	113	440	360	313	339	349	313	108

### **Key for Inlet/Outlet**

G = Guard

D = Deflector

BM = Bell Mouth

# V PERFORMANCE DATA

### 50Hz Performance and Acoustic data for F200 rated fans, with no accessories fitted (i.e. free inlet / free outlet)

Diameter	Thrust	Volume	Sound Power	Sound Power		Nominal	Full Load	Starting Current (A)			
(mm)	(N)	(m3/s)	(Lw <sub>A</sub> )	(L <sub>P</sub> ,) @ 3m	Pole Speed	Power (kW)	Current (A)				
	High / Low Speed	High / Low Speed	High / Low Speed	High / Low Speed	High / Low Speed	High / Low Speed	High / Low Speed	High / Low Speed			
Uni-Directional Control of the Contr											
				JTv Slim Line (5	OHz)						
315	33 / 8	1.45 / 0.72	75 / 59	54 / 38	2 / 4	0.95 / 0.21	2.23 / 0.71	15.0 / 3.47			
355	51 / 12	2.06 / 1.02	75 / 59	54 / 38	2 / 4	1.27 / 0.29	2.86 / 0.87	15.0 / 3.47			
400	77 / 20	2.85 / 1.44	79 / 65	58 / 44	2 / 4	1.73 / 0.43	3.91 / 1.33	22.5 / 5.43			
400 Max	91 / 23	3.08 / 1.55	81 / 66	60 / 45	2 / 4	2.53 / 0.58	5.25 / 1.72	31.5 / 5.43			
	JTv Low Profile (50Hz)										
315	29 / 7	1.36 / 0.67	74 / 57	53 / 36	2 / 4	0.95 / 0.21	2.23 / 0.71	15.0 / 3.47			
355	44 / 11	1.91 / 0.94	77 / 61	56 / 40	2 / 4	1.27 / 0.29	2.86 / 0.87	15.0 / 3.47			
400	68 / 17	2.67 / 1.35	79 / 62	58 / 41	2 / 4	1.73 / 0.43	3.91 / 1.33	22.5 / 5.43			
400 Max	89 / 23	3.06 / 1.54	80 / 65	59 / 44	2 / 4	2.53 / 0.58	5.25 / 1.72	31.5 / 5.43			

### 60Hz Performance and Acoustic data for F200 rated fans, with no accessories fitted (i.e. free inlet / free outlet)

Diameter	Thrust	Volume	Sound Power	Sound Power	Dala Spand	Nominal	Full Load	Starting				
(mm)	(N)	(m3/s)	(Lw <sub>A</sub> )	(L <sub>P</sub> ,) @ 3m	Pole Speed	Power (kW)	Current (A)	Current (A)				
	High / Low Speed	High / Low Speed	High / Low Speed	High / Low Speed	High / Low Speed	High / Low Speed	High / Low Speed	High / Low Speed				
	Uni-Directional											
JTv Slim Line (60Hz)												
315	40 / 10	1.61 / 0.82	77 / 62	56 / 41	2 / 4	1.20 / 0.16	2.70 / 0.70	13.4 / 2.30				
355	57 / 15	2.16 / 1.11	84 / 68	63 / 47	2 / 4	1.30 / 0.18	2.90 / 0.60	13.4 / 2.30				
400	71 / 18	2.73 / 1.38	81 / 68	60 / 47	2 / 4	1.70 / 0.22	3.70 / 1.00	21.4 / 4.40				
400 Max	88 / 23	3.03 / 1.54	81 / 68	60 / 47	2 / 4	2.39 / 0.32	5.20 / 1.40	30.1 / 6.20				
	JTv Low Profile (60Hz)											
315	34 / 9	1.49 / 0.76	77 / 61	56 / 40	2 / 4	1.20 / 0.16	2.70 / 0.70	13.4 / 2.30				
355	48 / 13	1.98 / 1.02	77 / 61	56 / 40	2 / 4	1.30 / 0.18	2.90 / 0.60	13.4 / 2.30				
400	66 / 17	2.64 / 1.34	81 / 65	60 / 44	2 / 4	1.70 / 0.22	3.70 / 1.00	21.4 / 4.40				
400 Max	85 / 22	2.98 / 1.51	82 / 67	61 / 46	2 / 4	2.39 / 0.32	5.20 / 1.40	30.1 / 6.20				
